

# ABOUT DĒMOS

Dēmos is a non-partisan public policy research and advocacy organization. Headquartered in New York City, Dēmos works with advocates and policymakers around the country in pursuit of four overarching goals: a more equitable economy; a vibrant and inclusive democracy; an empowered public sector that works for the common good; and responsible U.S. engagement in an interdependent world. Dēmos was founded in 2000.

In 2010, Dēmos entered into a publishing partnership with The American Prospect, one of the nation's premier magazines focussing on policy analysis, investigative journalism, and forward-looking solutions for the nation's greatest challenges.

#### **ABOUT U.S. PIRG**

U.S. PIRG Education Fund conducts research and public education on behalf of consumers and the public interest. Our research, analysis, reports and outreach serve as counterweights to the influence of powerful special interests that threaten our health, safety or well-being.

With public debate around important issues often dominated by special interests pursuing their own narrow agendas, U.S. PIRG Education Fund offers an independent voice that works on behalf of the public interest. U.S. PIRG Education Fund, a 501(c)(3) organization, works to protect consumers and promote good government. We investigate problems, craft solutions, educate the public, and offer meaningful opportunities for civic participation.

### **ACKNOWLEDGMENTS**

Written by:

Blair Bowie, U.S. PIRG Democracy Advocate Adam Lioz, Dēmos Democracy Program Counsel

The authors would like to thank U.S. PIRG D.C. Office Director Gary Kalman, Dēmos Democracy Program Counsel Liz Kennedy, Dēmos D.C. Office Director Heather McGhee, and Dēmos Democracy Program Director Brenda Wright, for input on drafts; Frontier Group Analyst Travis Madsen for data analysis; Dēmos Policy Analyst Youjin Kim for initial data investigation; Lee Drutman and Jacob Fenton at the Sunlight Foundation for generously providing data and helping the authors and analyst work with it; Andrew Dupree, Carmen Framinan, Nikki Jameson, Ethan Leventhal, and Julien Morel for data entry and processing; and Maxwell Holyoke-Hirsch and Whitten Maher in Dēmos' Communications Department for design and layout.

# **APPENDIX**

ontrary to the Supreme Court's Citizens United ruling, for-profit businesses should not be permitted to spend treasury funds to influence elections. First, most businesses are constrained to participate only to maximize private profit, rather than out of regard for the public good. More important, this spending undermines political equality by allowing wealthy institutions to translate economic success into political power.

Yet, Super PACs have provided a convenient avenue through which more than 500 for-profit businesses have contributed \$31 million, accounting for 17% of total itemized Super PAC fundraising since their inception. For the year 2011, businesses contributed \$17 million, for 18% of total itemized Super PAC fundraising.

This appendix provides a detailed look at business funding for Super PACs: top business donors, Super PACs which received the most business money, and amount and number of contributions by state. Please see pages 11-12 of *Auctioning Democracy: The Rise of Super PACs and the 2012 Election* for our recommendations on how to increase the transparency of for-profit business contributions and reduce their negative effect on American democracy.

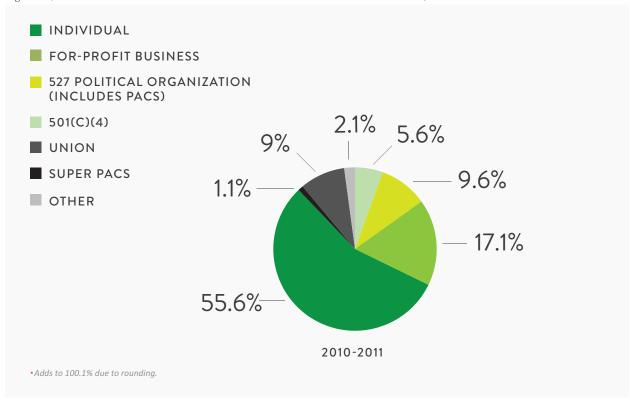


Figure 1. PERCENT OF SUPER PAC FUNDRAISING FROM VARIOUS SOURCES, 2010-2011

Table <b>1</b>	.   TOP 25 BUSINESSES CONTRIBUTING TO SUPER PA	ACS, ALL TIME
RANK	DONOR	TOTAL
1	Contran Corporation	\$3,000,000.00
2	Trt Holdings Inc.	\$2,341,880.00
3	Alliance Resource Gp L.L.C.	\$2,000,000.00
4	Rooney Holdings, Inc.	\$1,050,000.00
5	Whiteco Industries, Inc.	\$1,000,000.00
6	Southwest Louisiana Land L.L.C.	\$1,000,000.00
7	Dixie Rice Agricultural Corporatio	\$1,000,000.00
8	F8 L.L.C.	\$1,000,000.00
9	Eli Publishing Inc	\$1,000,000.00
10	Weaver Popcorn Company, Inc.	\$974,350.00
11	Crow Holdings, L.L.C Distribution	\$900,000.00
12	Alliance Management Holdings	\$850,000.00
13	Oxbow Carbon, L.L.C.	\$750,000.00
14	Illinois Manufacturers	\$530,000.00
15	MBF Family Investments	\$500,000.00
16	American Financial Group Inc.	\$400,000.00
17	Working Assets Funding Service, Inc	\$371,008.89
18	Stephens Investment Holdings L.L.C.	\$350,000.00
19	Lexington Management Group Inc.	\$325,000.00
20	Daniel G Schuster Inc	\$316,505.00
21	MGM Resorts International	\$300,000.00
22	W/F Investment Corp.	\$275,000.00
23	The Villages of Lake Sumter, Inc. Jenzabar, Inc. Dalea Partners LP Glenbrook LLC Melaleuca, Inc. Melaleuca of Southeast Asia, Inc. Corporate Land Management Inc. Melaleuca of Japan, Inc. Melaleuca of Asia Ltd. Co. Paumanok Partners LLC	\$250,000.00 \$250,000.00 \$250,000.00 \$250,000.00 \$250,000.00 \$250,000.00 \$250,000.00 \$250,000.00 \$250,000.00 \$250,000.00

Table 1.2   TOP 25 BUSINESSES CONTRIBUTING TO SUPER PACS, 2011			
RANK	DONOR	TOTAL	
1	Contran Corporation	\$3,000,000.00	
2	F8 LLC	\$1,000,000.00	
3	Whiteco Industries, Inc.	\$1,000,000.00	
4	Eli Publishing Inc	\$1,000,000.00	
5	Rooney Holdings, Inc.	\$1,000,000.00	
6	Crow Holdings, L.L.C Distribution	\$900,000.00	
7	Oxbow Carbon, LLC	\$750,000.00	
8	MBF Family Investments	\$500,000.00	
9	Alliance Management Holdings	\$425,000.00	
10	Weaver Popcorn Company, Inc.	\$400,000.00	
11	Working Assets Funding Service, In	\$371,008.89	
12	W/F Investment Corp.	\$275,000.00	
13	Melaleuca of Southeast Asia, Inc.	\$250,000.00	
14	Paumanok Partners LLC	\$250,000.00	
15	Glenbrook LLC	\$250,000.00	
16	Melaleuca of Japan, Inc.	\$250,000.00	
17	Melaleuca, Inc.	\$250,000.00	
18	Stephens Investment Holdings L.L.C.	\$250,000.00	
19	Jenzabar, Inc.	\$250,000.00	
20	Melaleuca of Asia Ltd. Co.	\$250,000.00	
21	Lexington Management Group Inc.	\$250,000.00	
22	The Villages of Lake Sumter, Inc.	\$250,000.00	
23	Corporate Land Management Inc.	\$250,000.00	
24	Trott and Trott PC	\$200,000.00	
25	Consol Energy, Inc.	\$150,000.00	

Tab	le 2.   TOP 25 SUPERPACS RECEIVING BUSIN	ESS MONEY ALL TIME
RANK	DONOR	TOTAL
1	American Crossroads	\$12,998,699.46
2	Restore Our Future, INC.	\$8,145,000.00
3	Make Us Great Again, INC	\$1,697,000.00
4	Alaskans Standing Together	\$1,229,337.40
5	New Prosperity Foundation; The	\$1,039,350.00
6	First Amendment Alliance	\$861,100.00
7	Patriot Majority PAC	\$819,000.00
8	Club For Growth Action	\$639,521.00
9	Majority PAC / Commmonsense 10	\$384,850.00
10	Credo Super PAC	\$371,008.89
11	Concerned Taxpayers Of America	\$316,505.00
12	Freedomworks for America	\$260,951.20
13	Real Leader PAC	\$250,000.00
14	Campaign for American Values PAC	\$250,000.00
15	America's Families First Action Fund	\$170,373.70
16	Super PAC for America	\$164,200.00
17	Texans For America's Future	\$125,000.00
18	Restoring Prosperity Fund	\$120,000.00
19	Saving Florida's Future	\$110,661.00
20	Alliance To Protect Taxpayers	\$101,000.00
21	2010 Leadership Council	\$100,000.00
22	Women Vote!	\$95,951.48
23	Florida Is Not For Sale	\$93,500.00
24	Ohio State Tea Party; The	\$90,300.00
25	Texas Tea Party Patriots PAC	\$61,298.00

Table 2.2   TOP 25 SUPERPACS RECEIVING BUSINESS MONEY 2011			
RANK	DONOR	TOTAL	
1	Restore Our Future, INC.	\$8,145,000.00	
2	American Crossroads	\$5,060,819.46	
3	Make Us Great Again, INC	\$1,697,000.00	
4	Credo SuperPAC	\$371,008.89	
5	Freedomworks For America	\$260,951.20	
6	Campaign For American Values PAC	\$250,000.00	
7	Real Leader PAC	\$250,000.00	
8	Majority PAC	\$237,500.00	
9	America's Families First Action Fund	\$160,373.70	
10	Texans For America's Future	\$125,000.00	
11	Restoring Prosperity Fund	\$120,000.00	
12	Saving Florida's Future	\$110,661.00	
13	Club For Growth Action	\$81,021.00	
14	New Prosperity Foundation; The	\$61,000.00	
15	House Majority PAC	\$40,000.00	
16	Red White And Blue Fund	\$35,000.00	
17	Nea Advocacy Fund	\$31,800.71	
18	Women Vote!	\$25,701.48	
19	Texas Tea Party Patriots PAC	\$24,750.00	
20	Priorities USA Action	\$20,000.00	
21	Speak Out For America PAC	\$19,171.00	
22	Campaign For Primary Accountability INC	\$18,750.00	
23	Rebuilding America	\$10,000.00	
24	Alaskans Standing Together	\$8,337.40	
25	Citizens For Strength And Security PAC	\$8,000.00	

Table 3.   SUPERPAC CONTRIBUTIONS BY STATE ALL TIME		Table :	Table 3.   CONTINUED	
DONOR STATE	SUM OF AMOUNT	DONOR STATE	SUM OF AMOUNT	
UNREPORTED	\$260,201.20	MI	\$210,000.00	
AK	\$1,229,337.40	MN	\$126,779.48	
AL	\$46,750.00	MO	\$132,250.00	
AR	\$475,000.00	MS	\$52,574.16	
AZ	\$80,750.00	MT	\$300.00	
CA	\$1,713,265.96	NC	\$50,250.00	
CO	\$130,806.40	NE	\$1,000.00	
CT	\$261,250.00	NH	\$2,500.00	
DC	\$246,612.34	NJ	\$104,250.00	
FL	\$2,314,230.00	NM	\$30,250.00	
GA	\$14,832.00	NV	\$520,587.00	
GU	\$250.00	NY	\$361,100.00	
HI	\$2,327.75	ОН	\$498,575.00	
IA	\$7,920.00	OK	\$4,275,250.00	
ID	\$1,001,250.00	OR	\$223.88	
IL	\$842,250.00	PA	\$490,863.21	
IN	\$1,977,100.00	SC	\$5,500.00	
KS	\$1,000.00	TN	\$14,000.00	
KY	\$50,000.00	TX	\$7,807,815.00	
LA	\$2,046,250.00	UT	\$2,306,569.76	
MA	\$289,848.86	VA	\$243,257.77	
MD	\$582,739.29	WA	\$2,750.00	
ME	\$1,400.00	WV	\$106,000.00	
		WY	\$26,000.00	

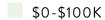
<sup>\*</sup> STATES NOT LISTED DID NOT CONTAIN IDENTIFIED BUSINESS CONTRIBUTORS TO SUPER PACS.

Table 3.2   SUPERPAC CONTRIBUTIONS BY STATE 2011			
DONOR STATE	SUM OF AMOUNT		
UNREPORTED	\$260,201.20		
AK	\$8,337.40		
AL	\$3,000.00		
AR	\$250,000.00		
CA	\$1,286,282.96		
CO	\$25,806.40		
CT	\$261,000.00		
DC	\$197,112.34		
FL	\$2,000,830.00		
GA	\$10,000.00		
HI	\$2,327.75		
IA	\$1,170.00		
ID	\$1,000,250.00		
IL	\$98,500.00		
IN	\$1,400,000.00		
LA	\$5,000.00		
MA	\$285,598.86		
MD	\$49,734.29		
ME	\$400.00		
LA	\$2,046,250.00		
MA	\$289,848.86		
MD	\$582,739.29		
ME	\$1,400.00		

Table 3.2   CONTINUED			
DONOR STATE	SUM OF AMOUNT		
MI	\$207,500.00		
MN	\$126,279.48		
MS	\$2,574.16		
NC	\$50,000.00		
NJ	\$100,000.00		
NM	\$250.00		
NV	\$121,000.00		
NY	\$155,250.00		
ОН	\$5,325.00		
OK	\$1,550,000.00		
OR	\$223.88		
PA	\$266,363.21		
TX	\$4,868,385.00		
UT	\$2,305,069.76		
VA	\$227,957.77		
WV	\$100,000.00		

<sup>\*</sup> STATES NOT LISTED DID NOT CONTAIN IDENTIFIED BUSINESS CONTRIBUTORS TO SUPER PACS.

# SUPERPAC CONTRIBUTIONS BY STATE, ALL TIME

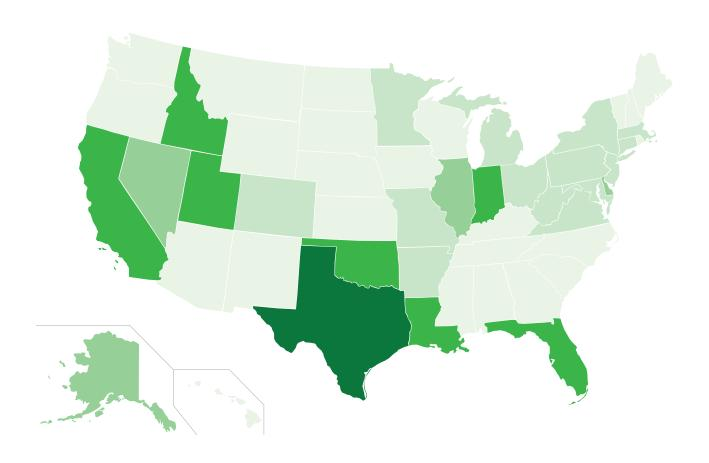


\$101K-\$500K

\$501K-\$1M

\$1,000,001-\$5M

\$5M+



# **SUPERPAC CONTRIBUTIONS BY STATE, 2011**

- \$0-\$100K
- \$101K-\$500K
- \$501K-\$1M
- \$1,000,001-\$5M
- \$5M+

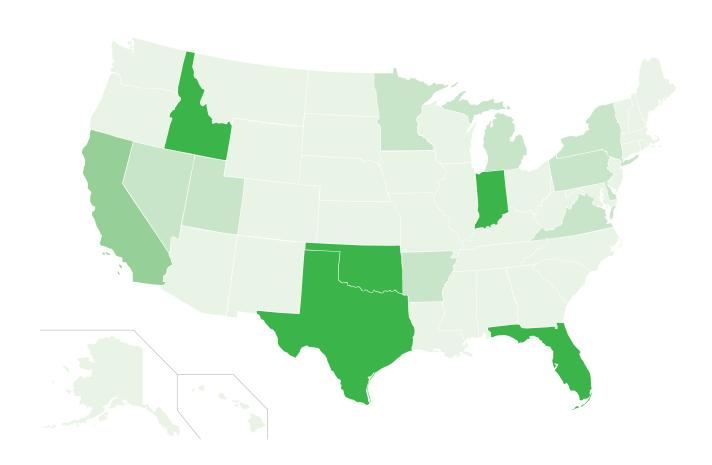


Table 4.   NUMBE	R OF UNIQUE BUSINESS CONTRIBUTORS BY STATE, ALL TIME	Table	4.   CONTINUED
DONOR STATE	COUNT	DONOR STATE	COUNT
UNREPORTED	3	MI	5
AK	24	MN	4
AL	11	MO	4
AR	4	MS	2
AZ	6	MT	1
CA	67	NC	2
CO	9	NE	1
CT	4	NH	1
DC	21	NJ	5
FL	52	NM	5
GA	6	NV	10
GU	1	NY	18
HI	1	ОН	11
IA	5	OK	8
ID	6	OR	1
IL	28	PA	18
IN	7	SC	3
KS	1	TN	8
KY	1	TX	124
LA	16	UT	8
MA	9	VA	18
MD	11	WA	4
ME	2	WV	3
		WY	2

<sup>\*</sup> STATES NOT LISTED DID NOT CONTAIN IDENTIFIED BUSINESS CONTRIBUTORS TO SUPER PACS.

Table 4.2.   NUMBER OF UNIQUE BUSINESS CONTRIBUTORS BY STATE, 2011			
DONOR STATE	COUNT		
UNREPORTED	3		
AK	1		
AL	1		
AR	1		
CA	21		
CO	4		
CT	3		
DC	13		
FL	13		
GA	1		
HI	1		
IA	1		
ID	5		
IL	5		
IN	2		
LA	1		
MA	3		
MD	3		
ME	1		

Table 4.2.   CONTINUED				
DONOR STATE	COUNT			
MI	2			
MN	3			
MS	1			
NC	1			
NJ	1			
NM	1			
NV	3			
NY	4			
ОН	2			
OK	3			
OR	1			
PA	6			
TX	35			
UT	6			
VA	9			
WV	1			

<sup>\*</sup> STATES NOT LISTED DID NOT CONTAIN IDENTIFIED BUSINESS CONTRIBUTORS TO SUPER PACS.





220 Fifth Avenue, 2nd Floor New York, New York 10001 Phone: (212) 633-1405 Fax: (212) 633-2015 info@dēmos.org

# MEDIA CONTACT

Lauren Strayer
Associate Director of Communications
lstrayer@dēmos.org
(212) 389-1413



# U.S. PIRG EDUCATION FUND

218 D St. SE, 1st Fl Washington, DC 20003 Phone: (202) 546-9707 Fax: (202) 546-2461

#### MEDIA CONTACT

James Dubick Communications Director james@pirg.org (312) 544-4436 x219

